philips dynalite ())

Signal Dimmers



DDBC120-DALI MultiMaster DALI Driver Controller

Enabling a full DALI universe including tunable white drivers, DALI sensors and user interfaces

The Philips Dynalite DDBC120-DALI delivers cost-effective control of DALI drivers through provision of a full universe of 64 DALI drivers. The device communicates seamlessly with Philips Dynalite DALI sensors and user interfaces.

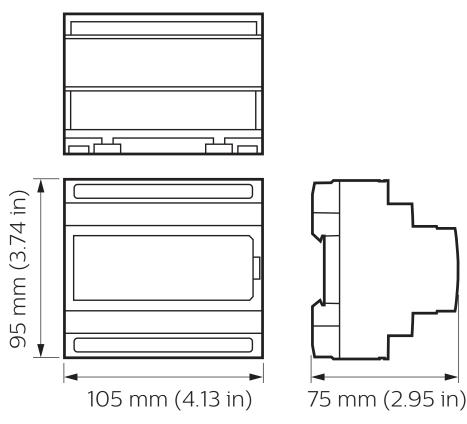
DDBC120-DALI

Enabling a full DALI universe including tunable white drivers, DALI sensors and user interfaces

- **MultiMaster solution** Compatible with a range of DALI fittings and devices including DALI fluorescent drivers, DALI electronic low voltage transformers, DALI LED fixtures, DALI emergency lighting fixtures and Philips Dynalite DALI sensors and user interfaces.
- **Compatible with DALI 209 drivers –** Provides control of tunable white luminaires.
- **DALI auto-enumeration** Provides automatic enumeration of DALI ballasts when powered on and enables self repair of the network system if a DALI driver fails.
- Fully scalable network solution Direct mapping from DALI to the DyNet network protocol eliminates DALI imposed limits, such as maximum group sizes.
- Flexible mounting solution A DIN-rail mountable device, designed to be installed into the distribution board supplying power to the controlled lighting circuit.

- **Dual functionality** Leverage advantages of a true DALI network solution, whilst still allowing full function set of DyNet network control.
- Built-in energy savings Control signals can be programmed to operate in tandem with the internal relay, which will automatically isolate the power circuit when all associated channels are at 0%.
- **Integral DALI bus power supply** Removes the need for provision of a separate external power supply and reduces distribution board wiring complexity.
- Inbuilt diagnostic functionality Features lamp and driver failure reporting, driver run time tracking for each driver, emergency test reporting and Device Online/ Offline status indication.

Dimensions



Specifications Due to continuous improvements and innovations, specifications may change without notice.



DDBC120-DALI MultiMaster DALI Driver Controller

Electrical

Supply Type	Single-Phase
Supply Voltage	100-240 VAC
Supply Current	0.25 A
DyNet DC Output Voltage	e 12 VDC
DyNet DC Output Curren	t 120 mA
Switched Outputs	1 x 20 A feed-through
IEC Overvoltage Catego	ry III
Control	
Serial Ports	1 x RS-485
Supported Protocols	DyNet DMX Rx
DMX Rx Channels	64
Control Channel Outputs	1 x DALI MultiMaster (DALI-2 certified and DALI registered drivers only) (Supports DALI 207 & DALI 209 Tunable White)
Dry Contact Inputs	1 (AUX)
User Input	1 x service switch
Indicators	1 x diagnostic LED
Diagnostic Functions*	Lamp failure reporting Driver failure reporting Driver runtime tracking Switched output runtime tracking

Emergency test reporting Device online/offline status

Physical

Dimensions (H x W x D)	95 x 105 x 75 mm (3.74 x 4.13 x 2.95 in)
Packed Weight	0.45 kg (0.99 lb)
Construction	Polycarbonate DIN rail enclosure (6 unit)
Serial Ports	1 x RJ12 1 x 6-way pluggable screw terminal
Serial Port Conductor Size	2.5 mm² (#12 AWG) (max)
Supply Terminals	3 x screw terminal Line, Neutral, Earth
Supply Terminal Conductor Size	5 mm² (#10 AWG) (max)
Control Terminals	1 x 2-way screw terminal
Control Terminal Conductor Size	5 mm² (#10 AWG) (max)
Relay/Loop Terminals	4 x screw terminal Loop IN, Loop OUT, Relay IN, Relay OUT
Relay/Loop Terminal Conductor	Size 5 mm ² (#10 AWG) (max)

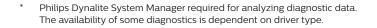
Environment

Operating Temperature	-20° to 50°C ambient (-4° to 122°F)	
Storage/Transport Temperature	-25° to 70°C ambient (-13° to 158°F)	
Relative Humidity	0 to 90% non-condensing	
IEC Pollution Degree	II	

Compliance

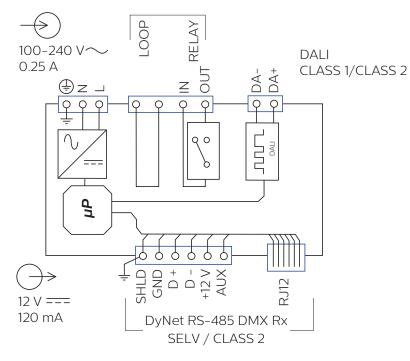
Certification

CE, RCM, UL/cUL, FCC, ICES, IEC62386, RoHS





Electrical



Control Channel Ratings

DALI	Channel
Output Voltage	16 VDC
Guaranteed Current	220 mA
Maximum Current	250 mA
Maximum Drivers	64
Insulation	Basic

Auto restart on DALI output overload or short circuit.

Output Channel Ratings

Load Type	Maximum Rating per Output	
	UL/cUL	CE
Electronic Ballast	16 A, 277 VAC	20 A, 240 VAC
Inrush Current	500 A	

Ordering Code Product

DDBC120-DALI

MultiMaster Device Count

Maximum number of sensors/switches on the DALI bus	Maximum number of drivers on the DALI bus
10	64
11	59
12	54
13	49
14	44
15	39
16	34

Philips 12NC

913703685109



© 2019 Signify Holding. All rights reserved. Specifications are subject to change without notice. No representation or warranty as to the accuracy or completeness of the information included herein is given and any liability for any action in reliance thereon is disclaimed. Philips and the Philips Shield Emblem are registered trademarks of Koninklijke Philips N.V. All other trademarks are owned by Signify Holding or their respective owners.